

Installation Instruction Document No: 001.40.10.00

Product Installation Guidelines

Version 1, 14 October 2021, Page 1 of 9

Floor Drain Grate Assembly

PRODUCT CODES:



Safe-Cell® 303070X 303070XN 303075X 303077X 303077XN 303079XN 303079XN

Heelgrate [®]	Standard
302181X	302455X
302182X	302783X
302185X	302806X
302440X	303200X
302445X	303172X
302505X	303176X
302515X	303392
302640X	303400
302645X	302323X
302650X	302356HX
302655X	302729X
303185X	302752X
303185XP	302756X
302595X	302778X
302450X	303164X
302600X	
302605X	
302183X	
302195X	



SPECIFICATIONS

302199X 302205X 303149X

Heelgrate® Drains (Threaded BSP Type, Slip-in Type)

- Investment cast stainless steel construction
- Stainless steel lock down Allen key screws
- Machine/linished surface
- Heelgrate[®] floor drain grates have 5mm gaps between bars to prevent possible accidental injury to pedestrians caused by high-heel shoes penetrating grates
- Spigot fits inside PVC/HDPE/CU pipe on Slip-in Type for fast and trouble free installation
- Threaded BSP Type for insertion to multi-purpose bodies
- Suitable for concourse paving, tile and vinyl floor applications

Standard Drains (Threaded BSP Type, Slip-in Type)

- Investment cast stainless steel construction
- Stainless steel lock down Allen key screws and hinge pins (for square-shaped grates)
- Machine/linished surface
- Spigot fits inside PVC/HDPE/CU pipe on Slip-in Type for fast and trouble free installation
- Threaded BSP Type for insertion to multi-purpose bodies
- Ideal for all commercial situations, car parks, shopping centres and decks

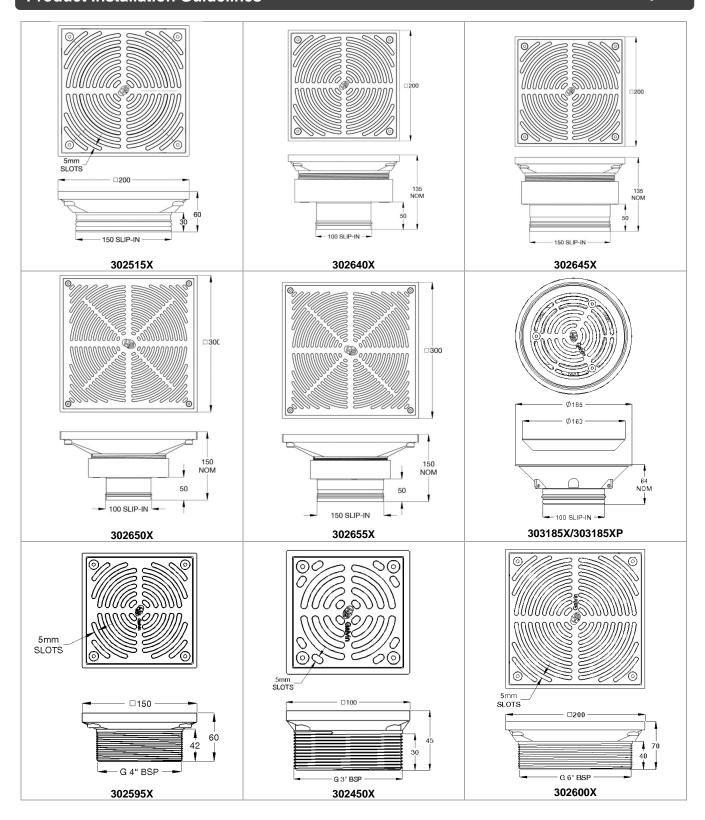
Safe-Cell® (Threaded BSP Type)

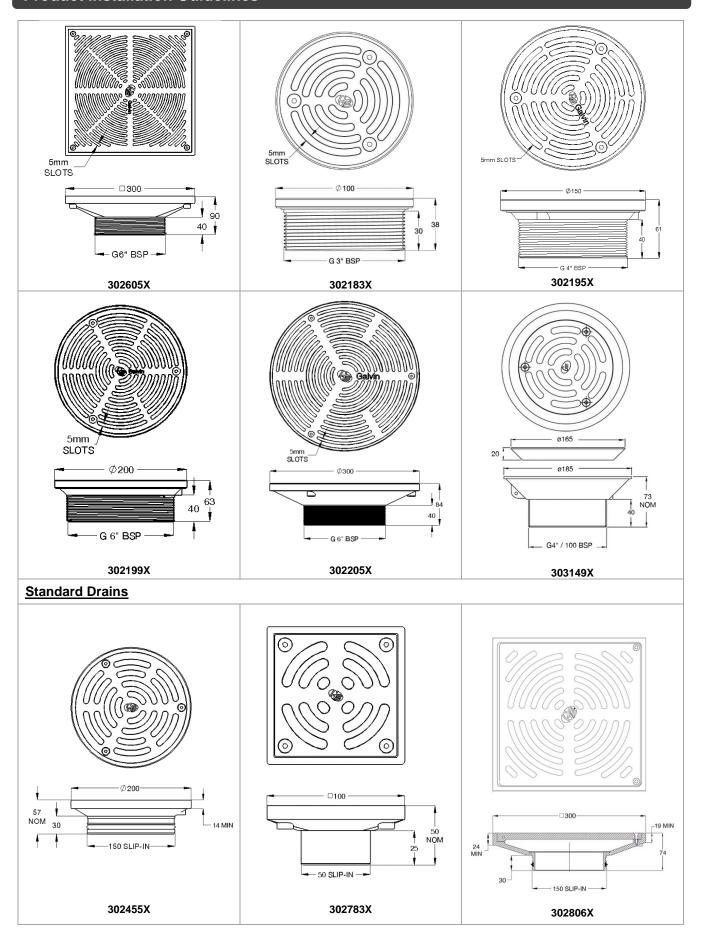
- Investment cast stainless steel construction
- Vandal resistant screws
- Unique dual ring maximises drainage of water supply
- Threaded BSP Type for insertion to multi-purpose bodies
- Safe-Cell® crocodile roll resistant (CRR) floor drain is designed for prisons, mental health facilities, custodial facilities and holding cells to reduce risk of self-harm, suicide and hiding of contraband

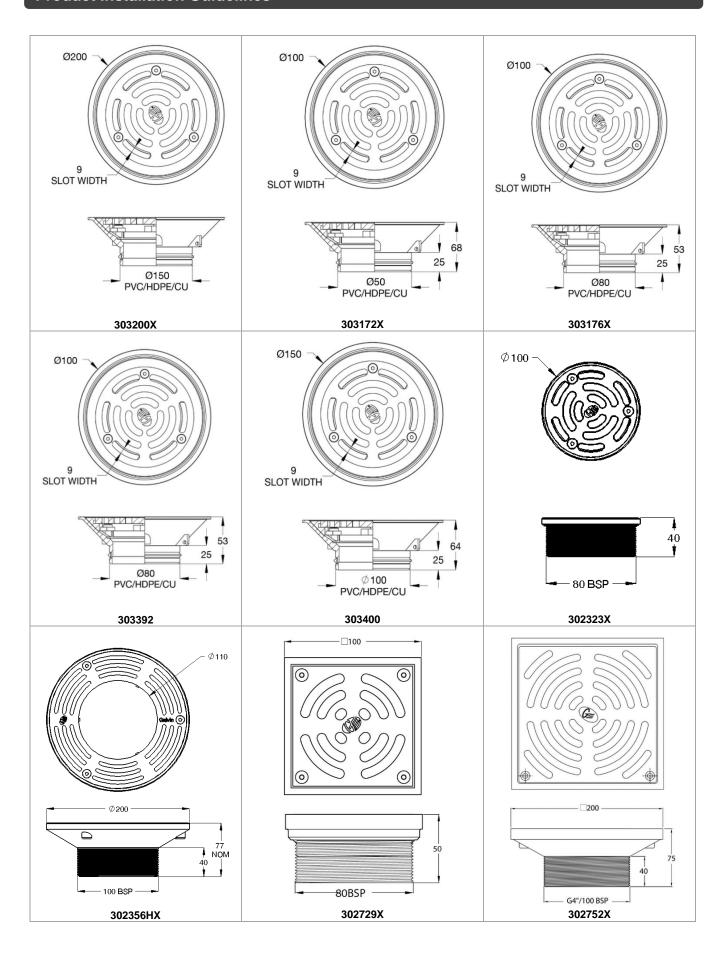
TECHNICAL DATA			
Grate Shape	Heelgrate [®]	Round/Square	
	Standard	Round/Square	
	Safe-Cell®	Round	
Outlet	Threaded BSP	G 80/100/150 BSP	
	Slip-in	Ø50/Ø80/Ø100/Ø150 PVC	
Material	Grate	Stainless Steel	
	Body	Stainless Steel/Chrome Plated Brass	

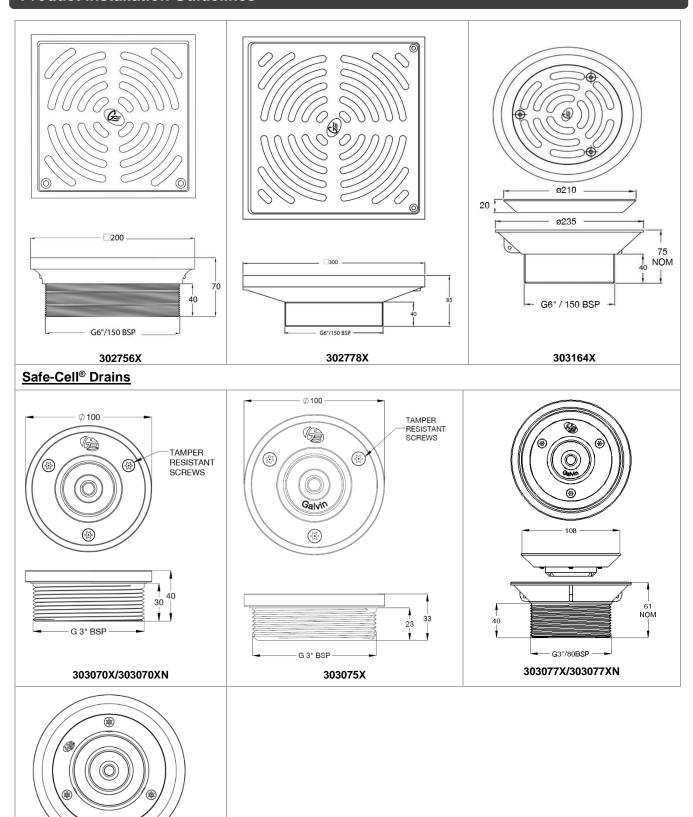
NOTE: Galvin Specialised continually strive to improve their products. Specifications may change without notice.

PRE-INSTALLATION - DIMENSIONS Heelgrate® Drains 5mm SLOTS 5mm SLOTS Ø100 Ø100 Ø 100 PVC/HDPE/CU 80 SLIP-IN 302182X 302185X 302181X 5mm SLOTS 5mm SLOTS □100 □100 □150 25 100 SLIP-IN 80 SLIP-IN 50 SLIP-IN 302505X 302445X 302440X









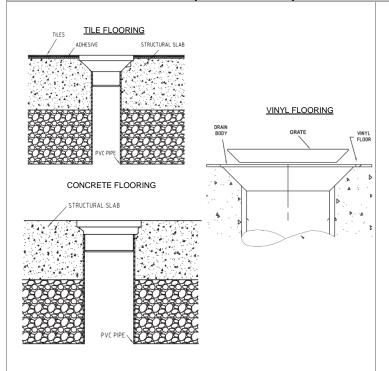
© Galvin Engineering Pty Ltd

40

Ø 185

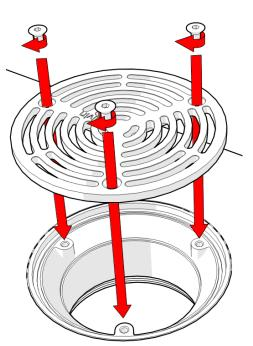
73 NOM

TYPICAL INSTALLATION (SLIP-IN TYPE)



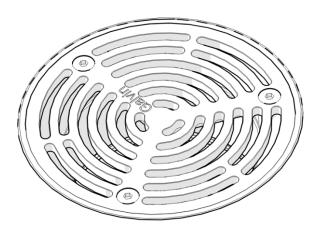


- Insert drain body in the prepared hole connecting it to the PVC/HDPE/CU pipe
- Apply necessary flooring procedures as required



2. Secure Grate

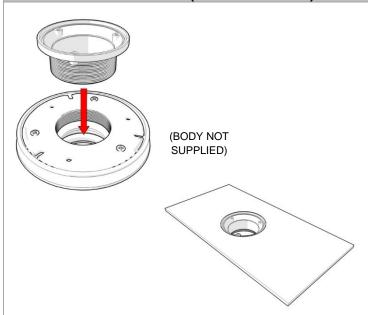
- Secure grating as shown



3. Check Operation

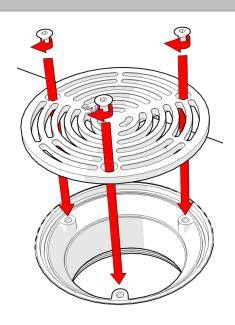
- Once fully assembled, check if grate provides adequate drainage.

TYPICAL INSTALLATION (THREADED BSP)



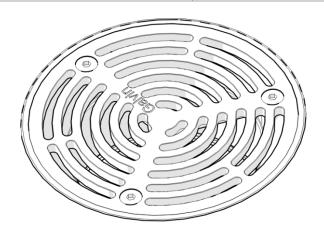


- Insert threaded drain body to the multi-purpose body (not supplied)
- Apply necessary flooring procedures as required



2. Secure Grate

- Secure grating as shown



3. Check Operation

- Once fully assembled, check if grate provides adequate drainage.

MAINTENANCE AND CLEANING

Galvin Specialised products should be cleaned with a soft damp cloth using only mild liquid detergent or soap and water. Do not use cleaning agents containing a corrosive acid, scouring agent or solvents. Do not use cream cleaners, as they are abrasive. Use of unsuitable cleaning agents may damage the surface. Any damage caused in this way will not be covered by warranty.

Regular maintenance should be carried out in accordance with installation and troubleshooting guides provided with the product, the relevant Australian Standards, local authorities and state codes.

Tea staining is an installation and maintenance issue. To reduce the risk of tea staining, products should be regularly cleaned. In certain environments corrosion reducers/inhibitors may need to be regularly applied, and consideration should be given to the use of electropolishing or other surface coatings.

Note: It is recommended higher grades of stainless steel be specified for corrosive or coastal areas

TROUBLESHOOTING			
PROBLEM	CAUSE	RECTIFICATION	
Water is not flowing	Body contains debris or damageGrate contains debris or damage	 Body must be clean and free from debris. Grate must be clean and free from debris. 	

WARRANTY

The warranty set forth herein is given expressly and is the only warranty given by the Galvin Engineering Pty Ltd. With respect to the product, Galvin Engineering Pty Ltd makes no other warranties, express or implied. Galvin Engineering Pty. Ltd. hereby specifically disclaims all other warranties, express or implied, including but not limited to the implied warranties of merchantability and fitness for a particular purpose.

Galvin Engineering Pty Ltd products are covered under our manufacturer's warranty available for download from www.galvinengineering.com.au. Galvin Engineering products must be installed in accordance with the installation instructions and in accordance with AS3500, PCA, relevant Australian Standards and local authorities applicable to product being installed. Galvin Engineering Pty Ltd expressly warrants that the product is free from operational defects in workmanship and materials for the warranty period as shown on the schedule in the manufacturer's warranty. During the warranty period, Galvin Engineering will replace or repair any defective products manufactured by Galvin Engineering without charge, so long as the terms of the Manufacturer's warranty are complied with.

The remedy described in the first paragraph of this warranty shall constitute the sole and exclusive remedy for breach of warranty, and Galvin Engineering Pty Ltd shall not be responsible for any incidental, special or consequential damages, including without limitation, lost profits or the cost of repairing or replacing other property which is damaged if this product does not work properly, other costs resulting from labour charges, delays, vandalism, negligence, fouling caused by foreign material, damage from adverse water conditions, chemical, electrical or any other circumstances over which Galvin Engineering has no control. This warranty shall be invalidated by any abuse, misuse, misapplication, improper installation or improper maintenance or alteration of the product.

Within Australia: 1300 514 074 Outside Australia: P: +61 (0)8 9338 2344

F: +61 (0)8 9338 2340

sales@galvinengineering.com.au www.galvinengineering.com.au

ABN: 78 008 719 382

PERTH I SYDNEY I MELBOURNE I BRISBANE I ADELAIDE



